AIPUPOWER®

DC/DC Converter NN1-XXSXXANT Series



Typical Feature

- Fixed Input Voltage, isolated & unregulated Output, power 1W
- Continuous short circuit protection
- ◆ Operating Temperature: -40°C to +105°C
- ◆ Small SMD package, international standard pin out
- ◆ Isolation Voltage 1500VDC
- ♦ High efficiency up to 88%
- No load input current as low as 3mA
- ESD satisfy 8KV contact discharge

ANPAUROUNER® ANPAUROUNER® NNI-XXSXXANT NNI-XXSXXANT Rotts 0000008

Application Filed

NN1-XXSXXANT is suitable for pure digital systems, low frequency analog circuits, relay-driven circuits. It is specially designed for applications where an isolated voltage is required in a distributed power supply system. It could be widely used in the below products:

- 1. The voltage of the input power supply is relatively stable(voltage change range:±10%Vin)
- 2. Isolation between input and output is required (Isolation Voltage≤1500VDC);
- 3. Low requirements for output voltage stability and output ripple noise;

Typical Product List

Part No	Input Voltage	Output Voltage/Current		Max. Capacitive	Ripple & Noise	Efficiency
	(VDC)	Voltage	Current	Load (MAX)	20MHz (TYP/MAX)	Efficiency (MIN/TYP)
	Range	(VDC)	(mA) MAX / MIN	u F	mVp-p	%
NN1-3V3S3V3ANT		3.3	303/30	10000	50/100	74/76
NN1-3V3S05ANT		5	200/20	10000	50/100	80/82
NN1-3V3S09ANT	3.3 (2.97-3.63)	9	111/11	10000	50/100	83/85
NN1-3V3S12ANT		12	83/8	10000	100/150	85/87
NN1-3V3S15ANT		15	67/7	10000	100/150	85/87
NN1-3V3S24ANT		24	42/4	10000	100/150	83/85
NN1-05S3V3ANT	5 (4.5-5.5)	3.3	303/30	10000	50/100	78/80
NN1-05S05ANT		5	200/20	10000	50/100	83/85
NN1-05S09ANT		9	111/11	10000	50/100	84/86
NN1-05S12ANT		12	83/8	10000	100/150	85/87
NN1-05S15ANT		15	67/7	10000	100/150	85/87
NN1-05S24ANT		24	42/4	10000	100/150	86/88
NN1-12S3V3ANT	12 (10.8-13.2)	3.3	303/30	3000	50/100	80/82
NN1-12S05ANT		5	200/20	3000	50/100	84/86
NN1-12S09ANT		9	111/11	3000	50/100	84/86

Guangzhou Aipu Electron Technology Co., Ltd



DC/DC Converter NN1-XXSXXANT Series



NN1-12S12ANT	-	12	83/8	2200	50/100	84/86
NN1-12S15ANT		15	67/6	1000	50/100	84/86
*NN1-12S24ANT		24	42/4	560	50/100	84/86
NN1-15S05ANT	15 (13.5-16.5)	5	200/20	2200	50/100	83/85
NN1-24S3V3ANT	24 (21.6-26.4)	3.3	303/30.	3000	50/100	80/82
NN1-24S05ANT		5	200/20	3000	50/100	84/86
NN1-24S09ANT		9	111/11	3000	50/100	84/86
NN1-24S12ANT		12	83/8	2200	50/100	84/86
NN1-24S15ANT		15	67/6	1000	50/100	84/86
NN1-24S24ANT		24	42/4	560	50/100	84/86

Note 1: The typical output efficiency is based on that product is full loaded and burned-in after half an hour.

Note 2: The fluctuation range of full load efficiency(%,TYP) is ±2%, full load output efficiency= total output power/module's input power.

Note 3: Ripple & Noise Tested by twisted-pair method, for details please check Ripple& Noise Test Method.

Input Specifications

Item	Operating Condition		Min.	Тур.	Max.	Unit
		3.3Vdc/ 5Vdc output	-	370/ 5	380/ 10	
	3.3Vdc	9Vdc output	-	357/ 5	365/ 10	
	Input	12Vdc/ 15Vdc output	-	348/ 10	357/ 20	
		24Vdc output	-	357/ 20	365/ 30	
		3.3Vdc output	-	244/5	250/ 10	
	5Vdc Input	5Vdc/ 9Vdc output	-	233/6	238/ 15	
	5 vac input	12Vdc/ 15Vdc output	-	225/15	230/ 25	
		24Vdc output	-	244/30	250/ 40	
Input Current		3.3Vdc output	-	96/ 6	104/9	
(Full load/ No load)	101/1	5Vdc output		96/ 6	98/9	mA
	12Vdc Input	9Vdc/12Vdc output	-	89/6	91/9	
	· ·	15Vdc output		93/7	95/9	
		24Vdc output	-	-	-	
	15Vdc 5Vdc output			78/5	82/10	
	24Vdc Input	3.3Vdc output		47/3	50/8	
		5Vdc output		47/3	50/8	
		9Vdc/12Vdc output	-	48/5	50/8	
		15Vdc output		48/6	50/8	

Guangzhou Aipu Electron Technology Co., Ltd

Guangzhou Aipu Electron Technology Co., Ltd reserves the copyright and right of final interpretation. Version: A/10 Date: 2023-08-17 Page 2 of 7



DC/DC Converter NN1-XXSXXANT Series



				~~	A A A A A A A A A A A A A A A A A A A		
	24Vdc output		-	-	-		
Reflected Ripple Current	-		-	15	-		
	3.3V Input		-0.7	-	9		
	5Vdc Input		-0.7		9	_	
Overshoot Voltage	12Vdc Input		-0.7		18	VDC	
		15Vdc Input	-0.7		21		
	24Vdc Input		-0.7		30		
Overshoot Current			-	0.8	-	A	
Input Filter Type				Capaci	or Filter		
Hot Plug				Unav	ailable		
Output Specification	S						
ltem		rating Condition	Min.	Тур.	Max.	Unit	
Output Voltage Accuracy	-		See Regulation Curve				
	Input voltage	3.3Vdc/ 5Vdc output	-	-	±1.5		
Line Regulation	change ±1%	Other Voltage output	-	-	±1.2	- %	
Load Regulation	10%-100% load	3.3Vdc/ 5Vdc output	-	10	15	%	
		Other Voltage output	-	8	10		
Temperature Drift Coefficient	Full load		-	-	±0.03	%/°C	
Short Circuit Protection	_		Continuous, Self-recovery				
General Specification	าร						
Item	Operating Condition		Min.	Тур.	Max.	Unit	
Insulation Withstand Voltage	Input-output, Test 1min, leakage current≤0.5mA		1500	-	-	VDC	
Insulation Resistance	Input-output, Insulation Voltage 500VDC		1000	-	-	MΩ	
Isolation Capacitor	Input-output, 100KHz/0.1V		-	20	-	PF	
Operating Temperature	Temperature≥105℃, see Temperature Derating Curve		-40	-	105		
Case Temperature Rise	Ambient Temperature 25℃		-	15	-	°C	
Storage Temperature	-		-55	-	135	-	
Reflow Temperature	Peak temperature Tc≤250℃		\mathbb{C} , maxi time is 60S for temperature above 217 \mathbb{C}				
Storage Humidity	No condensing		-	-	95	%RH	
	3.3Vdc/5Vdc Input		-	260	-		
o						KHz	
Switching Frequency	Full load	12Vdc/15Vdc/24Vdc Input	-	450	-		

 Guangzhou Aipu Electron Technology Co., Ltd reserves the copyright and right of final interpretation.
 Version: A/10
 Date: 2023-08-17
 Page 3 of 7

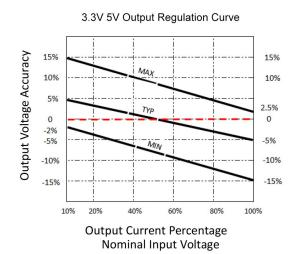
AIPUPUWER®

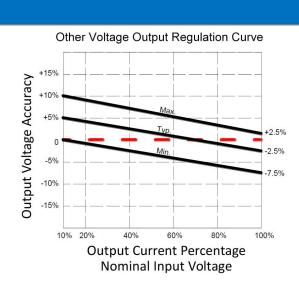
DC/DC Converter NN1-XXSXXANT Series



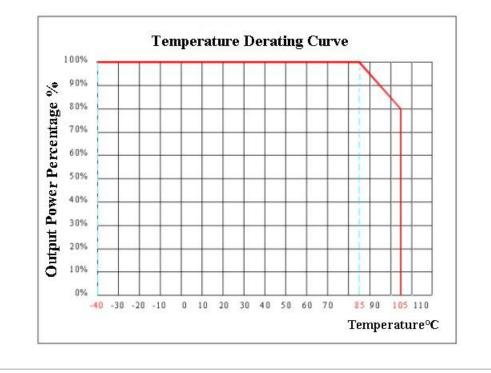
Material Characteristics					
Case Material		Black flame-retardant heat-resistant plastic (UL94 V-0)			
Packing Dimension		12.7X11.20X7.25 mm			
Product Weight	SMD package	1.4g(TYP.)			
Cooling Method		Natural air cooling			
EMC Character					
EMI	CE	CISPR32/EN55032 CLASS B (See EMC recommended circuit)			
	RE	CISPR32/EN55032 CLASS B (See EMC recommended circuit)			
EMS	ESD	IEC/EN61000-4-2 Air ±8kV, Contact ±8kV perf. Criteria B			

Product Character Curve





Products Characteristic Curve



Guangzhou Aipu Electron Technology Co., Ltd

Guangzhou Aipu Electron Technology Co., Ltd reserves the copyright and right of final interpretation. Version: A/10 Date: 2023-08-17 Page 4 of 7

AIPUPUWER®



Application Circuit

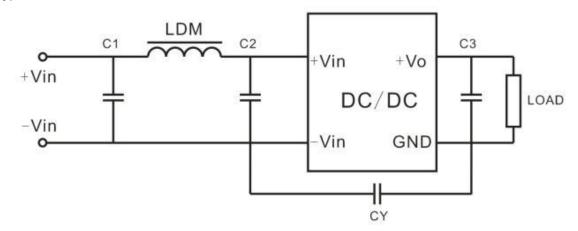
1. Typical Application

In order to ensure the input/output ripple and noise decreased, capacitor filter net could be connected to input and output side, application circuit as below photo 3; choosing suitable filter capacitor is very important, start-up problems may be caused by too large capacitance.



Note 1: Cin is 4.7uF/50V, Cout is 10uF/50V

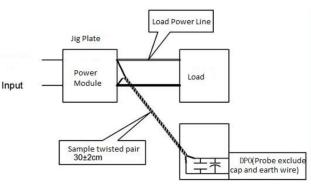
2. EMC Typical Recommended Circuit



Note 2: C1,C2 are 4.7uF/50V, LDM is 6.8uH, CY is 1nF/250Vac, for C3, please refer to the Typical Circuit.

3. Ripple& Noise Test: (Twisted Pair Method 20MHZ bandwidth)

a.12# twisted pair to connect, Oscilloscope bandwidth set as
20MHz, 100M bandwidth probe, terminated with 0.1uF
polypropylene capacitor and 4.7uF high frequency low resistance
electrolytic capacitor in parallel, oscilloscope set as Sample pattern.
b.Input terminal connect to power supply, output terminal connect to
electronic load through jig plate, Use 30cm±2 cm sampling line,
Power line selected from corresponding diameter wire with
insulation according to the flow of output current.



4. Output load requirement

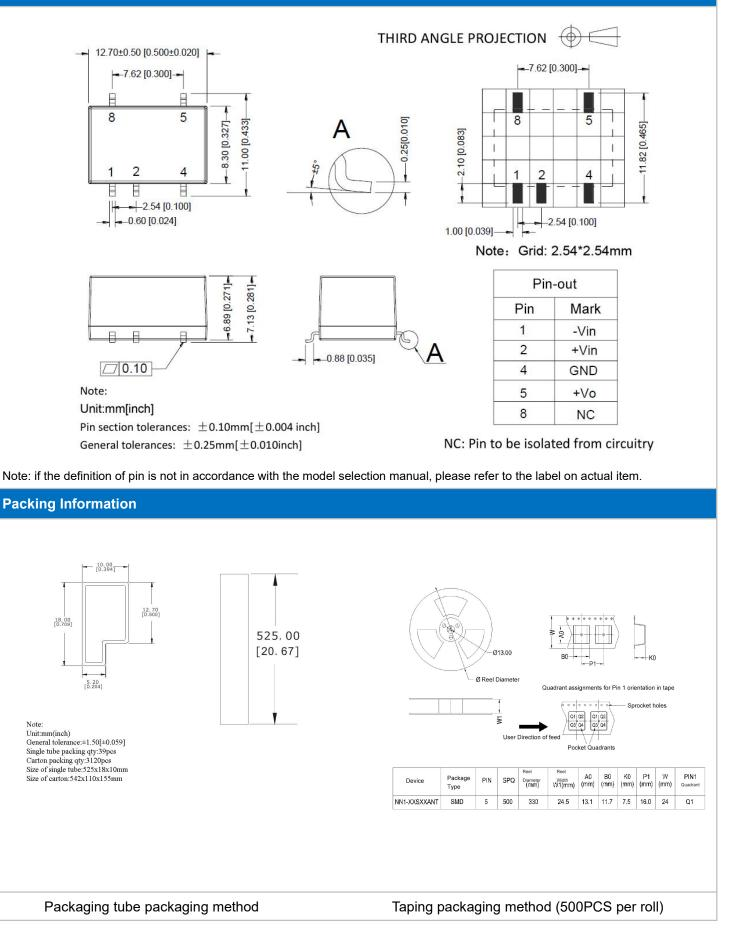
In order to ensure the converter can work reliably with high efficiency, the minimum load should not less than 10% rated load when it is used. If the needed power is indeed small, please parallel a resistor at the output side.(The actual using power and the power of the resistor should be more than 10% rated power)

AIPUPOWER

DC/DC Converter NN1-XXSXXANT Series



Packing Information



AIPUPOWER®



Note:

1. If the product is operated under the min. required load, the product performance cannot be guaranteed to comply with all performance indexes in this datasheet;

2. The maximum capacitive load is tested under nominal input voltage range and full load condition;

3. Unless otherwise specified, data in this datasheet are tested under conditions of **Ta=25**°C, **humidity<75%** when inputting nominal voltage and outputting rated load(pure resistance load);

4. All index testing methods in this datasheet are based on our Company's corporate standards.

5. We can provide customized product service;

Guangzhou Aipu Electron Technology Co., Ltd

Address: Building 4, HEDY Park, No.63, Punan Road, Huangpu Dist, Guangzhou, China. Tel: 86-20-84206763 Fax: 86-20-84206762 HOTLINE: 400-889-8821 E-mail: sales@aipu-elec.com Website: www.aipupower.com